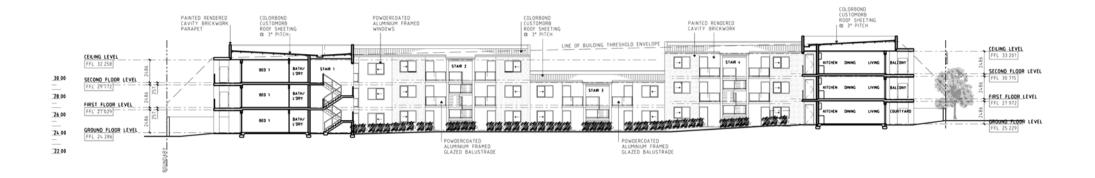


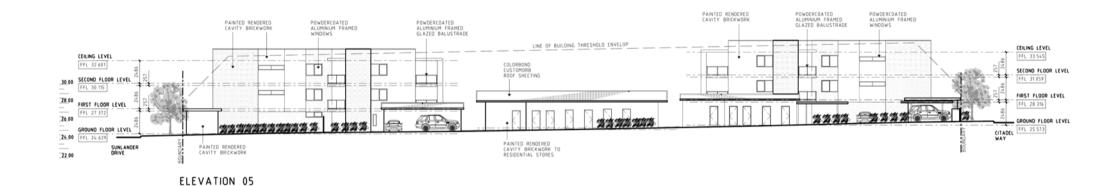


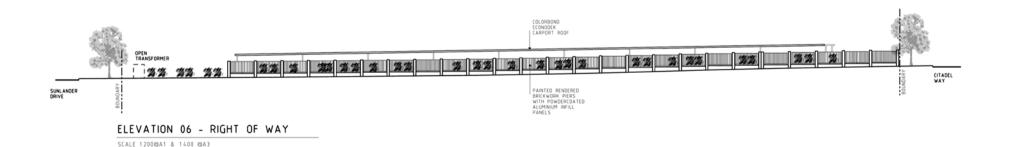
POWDERCOATED ALUMINIUM FRAMED WINDOWS POWDERCOATED ALUMINIUM FRAMED GLAZED BALUSTRADE POWDERCOATED ALUMINIUM FRAMED WINDOWS POWDER(OATED ALUMINIUM FRAMED GLAZED BALUSTRADE PARAPET LEVEL PARAPET LEVEL CEILING LEVEL RL 34.850 PARAPET LEVEL RL 34 258 Œ Œ 30.00 8 SE. FLOOR  $\Box$ 76 00 GRND FLOOR 74 00 22.00 ELEVATION 02 (CITADEL WAY) SCALE 1200@A1 & 1400 @A3



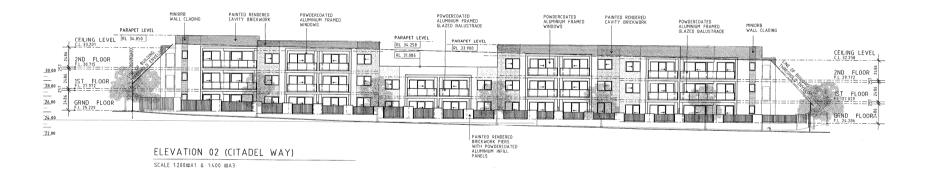
SCALE 1200@A1 & 1400 @A3

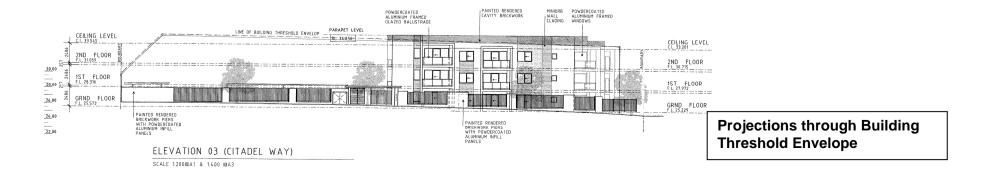














Citadel Way (North)



Sunlander Drive (West)

