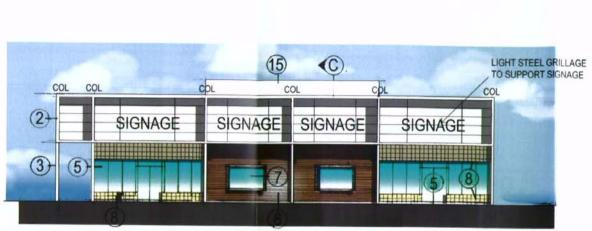


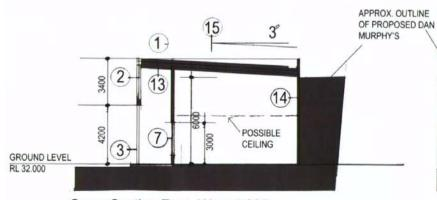
## Legend

- 1. Colorbond profiled/ insulated sheet metal roof deck
- Signage/graphic display panel- canvas sheeting backdrop. and light steel grille to support signage.
- 3. Galvanised structural/ expressed metal frame
- Aluminium box section screening mounted off adjoining wall panel to create decorative facade.
- 5. Aluminium framed glazed shopfront or windows powder coat finish.
- 6. Face brickwork over concrete wall panel
- Display window in metal channel frame set out from adjoining wall panel.
- 8. Ceramic tiles adhered to face of wall panel.
- 9. Prefinished fibrous cement cladding system over LC frameexpressed joint/ fixings.
- 10. Retractable sunshade.
- Steel framed fibrous cement sheeted hood over wall openings.
- In situ concrete shopfront up-stand of 600mm in height. Antigraffiti clear finish.
- External grade plywood soffit lining with expressed joints/ fixings.
- 14. Concrete wall panel- anti graffiti clear finish.
- 15. Possible A/C plant location.
- Refuse enclosure- Face brick over concrete wall panel with coloured roller shutters.

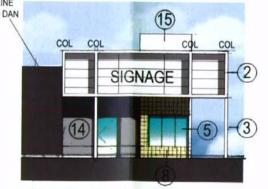
## NOTE: COLOURS OF MATERIALS AND FINISHES TO BE ADVISED



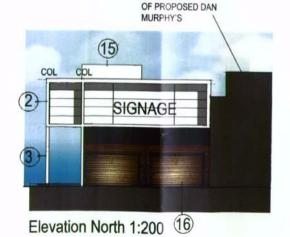
Elevation East 1:200



Cross Section East- West 1:200



Elevation South 1:200



APPROX. OUTLINE